Earlswood Lakes SC

New members info – also see www.earlswoodsc.co.uk





Welcome to Earlswood Lakes Sailing Club (ELSC). If you have been given this Welcome Letter you have probably recently joined, or are interested in joining the club. Either way, welcome! If you're an experienced sailor then you will enjoy our compact and testing circuit, if you're a complete novice then you will appreciate never being far from the shore or a safety boat.

Earlswood Lakes took five years to construct in the early 1800s. They were built at the summit level of the nearby Stratford upon Avon Canal, to provide a water source which would keep the canal topped up. There are three lakes in the system, known as the Engine Pool, the Windmill Pool and Terry's Pool.

By the turn of the century they had become a popular day trip destination from Birmingham. Incredibly, the nearby houses in Wood Lane were originally built as holiday homes!!

These days the Lakes are still a favourite for leisure. The sailing club uses Windmill Pool. Fishing on the Lakes

is extremely popular. Set in a natural woodland environment, the beauty of the Lakes and, of course, the wildlife are delightful to behold. Ducks, Canada geese and squirrels are common, but today there are some surprises, like mink, that have found their way from fur farms, can also be spotted and it is believed that otters are also now in residence at the lakes.

Earlswood Lakes Sailing Club was founded in the early 1960's when a small group of hardy, yet bored, men decided that the lakes needed an alternative to fishing, and with a small grant from the council established a clubhouse and jetty on the lake.

From then on the facilities have progressed and the range of boats have diversified. We hope you enjoy your sailing with us!

Adam Atkins

- Commodore ELSC



Help! I want.....

- Locker and Club Keys -Steve Boot
- Training
 - lan Evans
- Sailing advice
 - James PattersonDinghy Instructors
- Club Boats, Toppers or Picos Anybody!
- Rules advice –
 James Patterson
- To help out see any steering team member
- To practice being Race Officer – just turn up and ask!

ELSC WhatsApp groups

ELSC Saturday Morning Club

https://chat.whatsapp.com/DV yvoBAbMsYBFzfcqVO2Hk

ELSC General Chat group where you can ask anything anytime or general chat.

https://chat.whatsapp.com/HEdGiCkTAPr4Uvavsb4Scl



Wet 'n' Wild at the Laser Open

SC Windmill Welcome Pack• James@jamespatterson.org •



Two Lasers



A Merlin Rocket



An Enterprise

Boat classes at ELSC

Earlswood Lakes Sailing Club now sails many classes of boat. Each boat is different, but lovely in its' own way. See the committee members for more info on the various boats.

The main classes of boat are in the pictures around this page but there are now several other boats appearing on the water.

Each boat is given a handicap based on a system called the "Portsmouth Yardstick". This scheme is designed to make fairer racing between different classes of boats. A Laser is theoretically faster than an Enterprise so it gets a lower handicap etc.

Each Sailor is also given a handicap based of the Sailing secretaries' discretion and perusal of the results. The more you race - the more accurate this will get over time. Your personal handicap will change depending on which boat you sail. If you are 125 in an Enterprise, then you will be 144 in a Topper.

If you are racing in a race against someone with a 100 h/c and you are 125 h/c, you will get 12.5 mins after the lower h/c has finished to finish and win, so take heart, last on the water may be first on handicap!



A solo



A Topper



Wanderer

Some Safety Notes for all.....

The committee and members of Earlswood Lakes Sailing Club take safety very seriously and we have a proud safety record at the club. We would ask all new members and their spouses and children to please observe the following rules.

- 1. No children in the galley.
- **2.** Lifejackets must be worn on the jetty, and it is not a play area as it can get very slippery.
- **3.** Supervised children are welcome at the club, but must not be left whilst their guardian is off the premises (apart from if the guardian is sailing).
- **4.** The launch ramp is for launching boats, not for skateboarding or cycling.
- **5.** Sailing outside standard club hours will mean there is no safety boat available, and is therefore not advised



What happened next?

ELSC Officers 2022



Commodore
Adam Cooper Atkins
07500 016777
aatkins@diamond-fs.com



Membership Secretary

& Vice Commodore

Steve Boot- 07921 247326

Earlswoodmembership@icloud.com



Club Secretary
Sandra Boot - 0121 745 5593
sshelo@tiscali.co.uk



<u>Treasurer</u> Richard Halton - 07813 294778 <u>richard.halton@mecom</u>

Earlswood info Page – all the useful info in one place!

If you would like to get involved in the running of the club please see any of the Volunteer Steering Team members and they will tell you how to do it.



Sailing Secretary

James Patterson -07710 040556

james@jamespatterson.org

Email List for Everyone!

It's easier to communicate with you all via email in most cases, so don't miss out and join the Earlswood Lakes Sailing Club email D-List. Very useful for OD Duty swaps, finding a crew, finding a helm... the possibilities are endless.!

Post message:earlswoodsc@googlegroups.com



Alan Wright - 07807 833555 alanw.sailaway@gmail.com



Elected Member
Keith Marsay – 07808 635252
Mr keef@hotmail.co.uk

ELSC Team 2022



Elected Member
Helen Cooper Atkins
07990 972998
IHcooper@diamond-fs.com



Training Principal
Ian Evans - 07760 172749
sailingtraingatearlswood@gmail.com

Social and Elected Members



Sue Stewart – 07715 040874 sussuestew@gmail.com

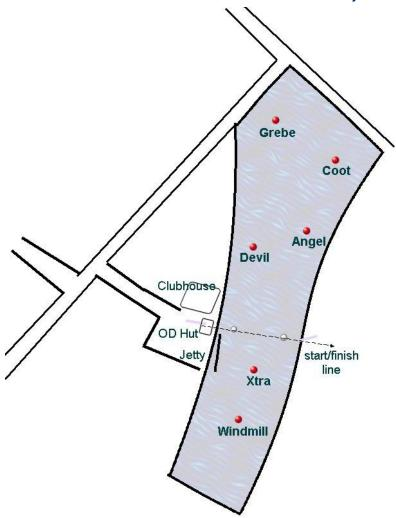


Rob Mackie



Neil Whittaker

ELSC Marks of the Course- and what they mean




The marks of the course are named, **Grebe, Coot, Angel, Devil, Xtra, and Windmill**. The White buoys are the start/finish line. The other floating objects are boat moorings. The starting board by the ODs hut determines the course on the day.

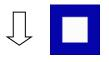
5, 4, 1, 0 Flags and horns for a typical start



At **5 Mins**, raise class flag and sound the horn (This one is Menagerie Start)



At **4 Mins**, raise preparatory (P) flag and at this point you should not be attached to the jetty (although you can hold it in the water)



At **1 Min**, lower preparatory (P) flag and sound the horn



At **0 Min**, lower class flag and sound the horn (race starts)



The start line -seconds after the gun.

Normally Races at ELSC are sailed in big triangles between Grebe, Coot, and Windmill. Races normally start with a "beat" into the wind (this is because it is easier to control your boat into the wind at the start). A typical course for a race might be set as follows by the OD:



It's a "Menagerie start" (everyone starts together) and in the minutes before the race, the flags and horns protocol as described to the left is observed.

This means that you would start the race into a Southerly wind, by passing between the white buoys, on a "beat" heading for the Windmill mark and pass the mark on the port side of your boat.

You would then head back up the lake (probably now on a "run") to the Coot mark and leave it to port too.

A short "reach" across to Grebe which is also rounded to port and you're back on a "beat" all the way back to Windmill. Repeat this for another six laps as determined by the indicator above, or until the course is shortened with the S Flag over the OD's hut. None of the other marks matter in this course and can be touched if necessary.

On the last lap you must finish the race in the direction you started it again passing between the white buoys. As you cross the line the horn will sound to signal your finish.

The Common Signals



Grebe (to Port)

Menagerie Start

Angel (to starboard)

Windmill (starboard)

Xtra (to starboard)

Devil (to Port)

Some typical Results...and how to read them...

Spring Saturday Number of races: in series -> 10 to count -> 4

Pos	Name	Points	R1	R2	R3	R4	R5	R6	R7	R8	R9	R10
1	Terry Bridgewater	8	-1	8	3	- 1	5	2	4	7	- 1	
2	Dave Coombs	17		2	10	9		7	3		3	2
3	Susie Guthrie	19	4	7	9		3	1		4		

This is a typical set of results for a series of races over several weeks. Terry has won the series and his best five results have counted towards his total of 8 points. Although they didn't all race in the same races, their best four results count. Often only 3 races are required.

Grand Splash

Number of races: in series -> 3 to count -> 2

Pos	Name	Points	R1	R2	R3
1	lan Ingram	2.0	1.0	1.0	
2	Darren Layton	4.0	4.0	3.0	1.0
3	Adam Atkins	5.0	3.0	2.0	

This is a typical set of results for a one day event series of races. Ian has won this event without even having to sail the last race as nobody can now beat his score of just 2 points. Darren was wise to sail the 3rd race and steal second from Adam.



The Racing Programme

It is fairly important to be able to read the racing programme and understand what it means. James Patterson draws up the racing programme at the start of each season. A typical section is described below:

SUNDAY 10:00 11:30

SATURDAY 14:00 15:30

WEDNESDAY 14:45 15:45 19:10

DATE	DAY						OD	AOD
12 Mar	SUN	GRAN 1	ND SPLA 2	SH 3			A Wright	S Price
18 Mar	SAT			S1	SSP1		D Smith	A Welch
19 Mar	WED					W 1	F Fern	

Generally the start times are always the same on the different days and the letters indicate which race it is (wrt the guidance notes at the end of the programme). Check your OD and AOD duty dates.

ELSC INDUCTION

Welcome to Earlswood Lakes Sailing Club. We have put together these checklists to help you get to know what you need to know. Your trainers will go through this checklist with you in your first few weeks and ensure you are aware of club procedures.

Knowledge Checklist: Name

On the Course – Basic Safety	√ when clear on procedure
Buoyancy Aids – beyond the gate	
Clothing and wind direction	
Covering cuts and scratches	
First aiders and First Aid kits	
Safety Boat is on the water?	
Local evacuation procedures	
Club Basics	✓ when clear on procedure
Power On and Off	
Use of Club keys	
Open up and Lock up procedures	
Galley Operation	
Use of the payment terminal	
Bosuns' Hut	
Bins and Waste	
Hose and Water	
Waterside Gates	
Safety Boat Basics	✓ when undertaken
Who can drive the Safety Boat?	
Lock and Unlock Procedure	
Fuel locker and priming	
Raising and Lowering the engine	
Use of kill cord and Keys	
Basic Controls Tuition	
15 minute practice session	
Leaving and Approaching the jetty	
Moving a mark of the course	
Basic Rescue Skills Single Handed	
Basic Rescue Skills Double Handed	
Towing Basics, alongside, behind, mast over boat	

Race Preparation	✓ when clear on policy
Prepare safety boat(s)	
Get keys from Galley cupboard	
 petrol can, anchor and safety equipment, ignition & kill cord, start encheck in working order 	gine to
Take club key for padlocks	
Prepare OD hut	
switch on electricity, check horn works, check watch works	
Prepare the race course	
decide on course, move buoys as necessary, check position of start	line marks
display course using boards in OD Hut. 1st mark should be upwind.	
Prepare race documents	
enter OD/AOD and course details on race sheet	
Prepare the helms	
 as a courtesy, check helmsmen are ready to race, and mark up the start for the pursuits 	start times
Running the Races	✓ when complete / clear on policy
The Start	
 familiarize with starting procedure for race, make sure flags are all recheck correct start - be prepared for recalls, start the race according start type 	•
Recording during the race	
 mark up every helmsman on race sheet, record position of each boalap, record retirees 	at every
Finishing the race	
 shorten course if necessary, signal each finisher, record finishing tim sheet 	nes on race
Working out handicaps	
 is it boat or personal handicap?, use appropriate boat or personal ha book, calculate corrected times and use lap conversions if needed 	andicap
Posting final results	
 determine finishing positions and record on race sheet, put results of boards inside clubhouse 	
At the end of the race day	✓ when complete / clear on policy
Return safety boat(s)	
to boat garage and/or middle of lake, secure boats and garage	
Tidy the OD hut	
 switch off power, take down flags, put course boards back into OD h OD equipment & restore to locker in clubhouse 	ut, remove
Secure site	
 shut and lock lake access gate, collect boat hire monies, shut and lo clubhouse windows and doors, shut and lock club access gate 	ock
 Put bins out according to the rota in the OD Hut. 	
 If you leave before the club is empty, please ensure someone who will take responsibility for locking up. 	remains

Training Checklist

This section gives you some ideas about how to progress your skills at ELSC.

Start Sailing Course	✓ when complete
Our Basic Introduction to Sailing at Earlswood Lakes	·
1 st Follow Up Session	√ when complete
Rig and Sail a boat you have sailed during training. Sail a triangular course. How to put the boats away properly.	
2 nd Follow Up Session	√ when complete
Sail a different boat and sail a triangular course	
3 rd Follow Up Session	√ when complete
Rig and Sail a single Handed Boat and sail a triangular course	
Sail 10 times	√ when complete
Sail on 10 different occasions at the club.	
Race Officer/Club Induction	√ when complete
Understand how to run and record Races and tick them off the lists above	
Safety Boat Basics	✓ when complete
Become competent in operating the Safety Boat during normal racing using the tick lists above	
Sail in a race and get a result	✓ when complete
Enter or follow a race and get a result.	
Improve your skills	√ when complete
Practice and qualify in a race series (sail 3 races in a series or one day event)	
Take a Level 2 Sailing Course	√ when complete
Improve your skills further by taking the RYA Level 2 sailing course	

This is a suggested progression but it's usual for this to not be entirely linear and you may achieve these objectives at different times.

We'd like to try and add WhatsApp groups to Earlswood as many people use these a lot. So I thought we might try a couple of groups for you to join. Firstly I've created ELSC Saturday Morning Club for people who want to know if it's on or off etc.

https://chat.whatsapp.com/DVyvoBAbMsYBFzfcqVO2Hk

And secondly, a general ELSC Chat group where you can ask anything anytime or general chat.

https://chat.whatsapp.com/HEdGjCkTAPr4Uvavsb4Scl

Both groups can be joined by following the links above and you can then manage your own membership.